# SubConn® Circular

# Micro 2, 3, 4, 5, 6 and 8 pins and G2 2, 3 and 4 pins

# **Connector specifications**

Voltage rating 2, 3 and 4 pin connector current rating

5, 6 and 8 pin connector current rating G2 2, 3 and 4 pin connector current rating

Insulation resistance Contact resistance

Wet matings

Temperature rating (water) Temperature rating (air)

Storage temperature rating Depth rating

Depth rating PEEK

300 bar, 4,350 psi Micro 5, 6 and 8 pins and G2 2, 3, 4 pins are available as water blocked (WB)

# **Material specifications**

Connector body

Bulkhead body

2, 3 and 4 pin contacts

5, 6, 8 pin and G2 2, 3 and 4 pin contacts

Location pin

O-rings Locking sleeves

Snap rings

2, 3 and 4 conductor inline cable (60 cm, 2 ft) 5, 6 and 8 conductor inline cable (60 cm, 2 ft)

G2 2, 3 and 4 conductor inline cable (60 cm, 2 ft)

2, 3 and 4 bulkhead leads (30 cm, 1 ft)

5, 6 and 8 pin bulkhead leads (30 cm, 1 ft)

G2 2, 3 and 4 bulkhead leads (30 cm, 1 ft)

Chloroprene rubber

- 4 to 60°C, 25 to 140°F

- 40 to 60°C, - 40 to 140°F

- 40 to 60°C, - 40 to 140°F 700 bar, 10,000 psi

300 V AC rms

< 0.01 ohm

> 500

Brass, stainless steel, titanium, anodised aluminium or PEEK

Gold plated brass UNS - C36000

10 A per pin (max 20 A per connector)

5 A per pin (max 20 A per connector)

5 A per pin (max 20 A per connector)

Sockets in gold plated brass - UNS C36000

Male pins in gold plated beryllium copper

Stainless steel AISI 303

Nitrile

ABS

Stainless steel AISI 302

18 AWG 1.0 mm<sup>2</sup> chloroprene rubber

20 AWG 0.5 mm<sup>2</sup> chloroprene rubber

20 AWG 0.5 mm<sup>2</sup> chloroprene rubber

20 AWG 0.5 mm<sup>2</sup> coloured PTFE

22 AWG 0.32 mm<sup>2</sup> coloured PTFE

20 AWG 0.5 mm<sup>2</sup> coloured PTFE

# Face view (male)



















### Inline cable colour code

Additional information

Black 7 White/black 2 White 8 Red/black

3 Red

4 Green

5 Orange

6 Blue

(3 pin cable colour code: 1 black, 2 white, 3 green) (G2 3 pin cable colour code: 1 black, 2 white, 3 red)

### Nominal cable outside diameter (OD)

2 conductor cable 0.340" 8.6 mm

3 conductor cable 0.360" 9.1 mm 4 conductor cable 0.385" 9.8 mm

5 conductor cable 0.312" 7.9 mm

6 conductor cable 0.315" 8.0 mm

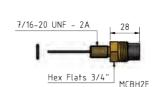
8 conductor cable 0.363" 9.2 mm

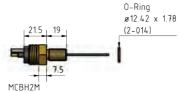
Nuts and washers can be supplied in stainless steel AISI 316 or brass UNS - C36000

For mounting and torque information - see "general technical information" (page 96)

For SubConn® handling instructions - see "general technical information" (page 98)

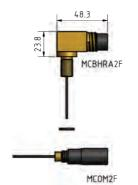














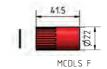


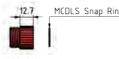




























### **Drawing information**

Dimensions in mm (1 mm = 0.03937 inch) Threads in inches (1 inch = 25.4 mm)

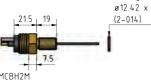


G2 2 conductor cable 0.230" 6.1 mm

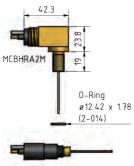
G2 3 conductor cable 0.250" 6.4 mm

G2 4 conductor cable 0.260" 6.6 mm





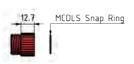


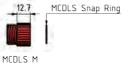












# SubConn® Circular Double O-ring

# Micro 2, 3, 4, 5, 6 and 8 pins and G2 2, 3 and 4 pins

## **Connector specifications**

Voltage rating

2, 3 and 4 pin connector current rating 5, 6 and 8 pin connector current rating

G2 2, 3 and 4 pin connector current rating

Insulation resistance Contact resistance

Wet matings

Temperature rating (water) Temperature rating (air)

Storage temperature rating

Depth rating

Depth rating PEEK

300 V AC rms

10 A per pin (max 20 A per connector)

5 A per pin (max 20 A per connector)

5 A per pin (max 20 A per connector)

< 0.01 ohm

> 500

- 4 to 60°C, 25 to 140°F

- 40 to 60°C, - 40 to 140°F

- 40 to 60°C, - 40 to 140°F

700 bar, 10,000 psi

Chloroprene rubber

Stainless steel AISI 303

Stainless steel AISI 302

20 AWG 0.5 mm<sup>2</sup> coloured PTFE

22 AWG 0.32 mm<sup>2</sup> coloured PTFE

20 AWG 0.5 mm<sup>2</sup> coloured PTFE

Titanium, anodised aluminium or stainless steel\*

Sockets in gold plated brass UNS C36000 Male pins in gold plated beryllium copper

Gold plated brass UNS - C36000

300 bar, 4,350 psi

# **Material specifications**

Connector body

Bulkhead body

2, 3 and 4 pin contacts

5, 6, 8 pin and G" 2, 3 and 4 pin contacts

Location pin O-rings Locking sleeves

Snap rings 2, 3 and 4 bulkhead leads (30 cm, 1 ft) 5, 6 and 8 pin bulkhead leads (30 cm, 1 ft)

G2 2, 3 and 4 bulkhead leads (30 cm, 1 ft)

Face view (male)













Nitrile ABS











### Inline cable colour code

Black 7 White/black 2 White 8 Red/black

Red

Green

5 Orange

(3 pin cable colour code: 1 black, 2 white, 3 green) (G2 3 pin cable colour code: 1 black, 2 white, 3 red)

# Nominal cable outside diameter (OD)

2 conductor cable 0.340" 8.6 mm

4 conductor cable 0.385" 9.8 mm

5 conductor cable 0.312" 7.9 mm 6 conductor cable 0.315" 8.0 mm

8 conductor cable 0.363" 9.2 mm

3 conductor cable 0.360" 9.1 mm G2 3 conductor cable 0.250" 6.4 mm

G2 2 conductor cable 0.230" 6.1 mm

G2 4 conductor cable 0.260" 6.6 mm


# **Additional information**

\* Stainless steel only in 22 mm hex size

Nuts and washers can be supplied in stainless steel AISI 316 or brass UNS - C36000

For mounting and torque information - see "general technical information" (page 96)

For SubConn® handling instructions - see "general technical information" (page 98)



### **Drawing information**

Dimensions in mm (1 mm = 0.03937 inch) Threads in inches (1 inch = 25.4 mm)